

# State Opioid Response July 2020

Marlies Perez

Division Chief, Community Services Division

Department of Health Care Services



#### **Opioid Epidemic in California**

In 2018, California had ...

2,428

opioid overdose deaths

786

fentanyl overdose deaths

8,832

opioid overdose ED visits

19,808,224

opioid prescriptions



#### **Opioid Overdose Death Rates in California**

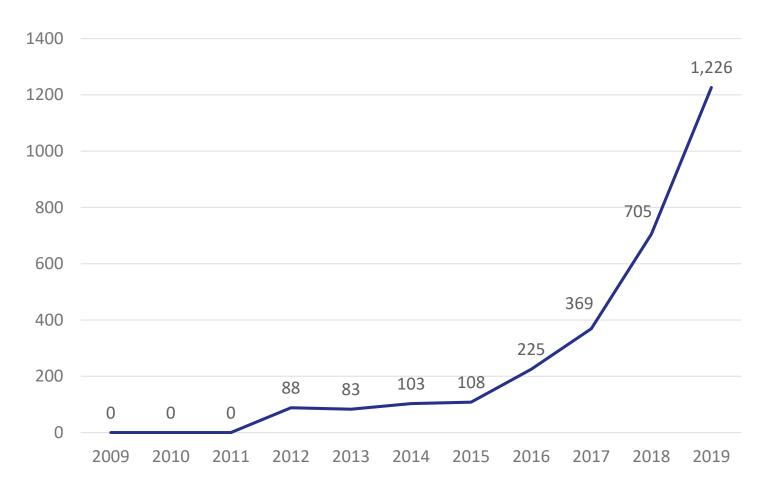
All Opioid Overdoses: 2018 Age-Adjusted Annual Death Rates by County



CA's Age Adjusted Opioid Overdose Rate Deaths Per 100,000 Residents in 2018	
Lake	22.70
Plumas	18.11
Inyo	17.77
San Francisco	15.01
Mendocino	13.70
Lassen	11.90
Humboldt	11.17
Ventura	11.14
Kern	10.46
Imperial	10.07
Statewide	5.82



## **Overdose Deaths from Fentanyl**





#### **Methamphetamine Prevalence**

In California in 2018, there were

2,427

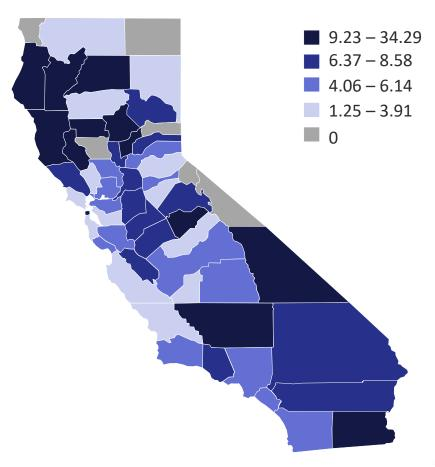
Methamphetamine overdose deaths

compared to

2,428

**Opioid overdose deaths** 

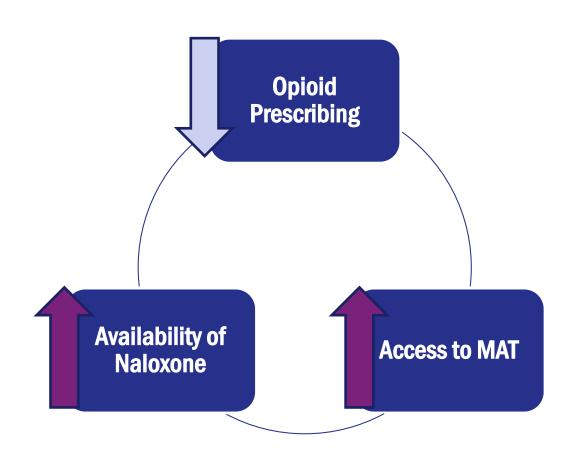
Methamphetamine Overdoses per 100,000 Residents, 2018



Source: California Opioid Overdose Surveillance Dashboard https://discovery.cdph.ca.gov/CDIC/ODdash/



#### **California's Mission**





#### **MAT Expansion Project Outcomes**

25,000+

**New patients treated with MAT** 

12,000+

**Overdoses reversed with naloxone** 

2,000

**Stakeholders trained in MAT** 

650

**New access points for treatment** 

30

**Projects** 



# MAT Expansion Project Outcomes: New Access Points

The California MAT Expansion project supports more than

#### **30 PROJECTS**

across the state and has expanded access to MAT in more than

**650 ACCESS POINTS** 

including...

**52** 

Hospital Emergency Departments

29

**County Jail Systems** 

18

Hubs



200+

**Spokes** 

40

**Primary Care Sites** 

12

Indian Health Programs 10

Mental
Health/SU
D Clinics

22

**Sites Specifically for Youth** 

270

Community Access
Points



#### **MAT Expansion Project Outcomes: Providers Trained**

The project has provided training to more than

# 2,000 stakeholders

296

**DUI Providers trained on MAT** 

215

Justice Professionals trained on MAT

211

Providers trained by California Bridge

83

Perinatal Providers Trained

**573** 

Providers trained by UCLA Provider Training Initiatives

542

Professionals trained in MAT Workforce
Summits

91

Trained in Telehealth



#### **MAT Expansion Project Outcomes: Patients Treated**



More than 25,000

New patients with opioid use disorder have received MAT



#### **MAT Expansion Project Outcomes: Overdoses Reversed**

The Naloxone Distribution Project has distributed more than

350,000 units

to more than

1,000 Organizations

in

56
Counties

12,000+

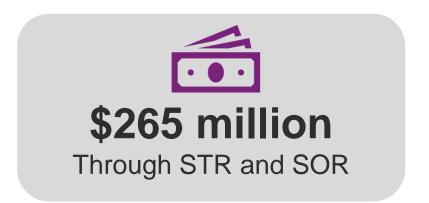
overdoses have been reversed with naloxone





#### **STR & SOR Funding**

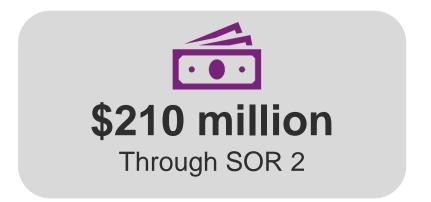
- Beginning in 2017, California received \$89.4 million over 2 years through the State Targeted Response (STR) grant
  - The STR initially funded the Hub & Spoke System and Tribal MAT Project
- In 2018, California received \$176 million over 2 years through the State Opioid Response (SOR) grant
  - The SOR funded over 30 MAT projects statewide





#### **SOR 2 Funding**

- In 2019 Congress approved an additional \$1.5 billion to fund state opioid response efforts.
- In 2020 SAMHSA released the next round of funds for the SOR grant. California will receive \$210 million over 2 years through the grant.
- New flexibility for spending related to treatment of stimulant use disorder





#### **California's Priorities**

## **Populations**

- Tribal Communities
- Youth
- Individuals experiencing homelessness

#### Activities

- Continuing to add new access points for MAT
- Evidence-based treatment for fentanyl, methamphetamine
- Focus on sustainability



#### **General Requirements**

Projects should focus on adding *new* subgrantees rather than funding current contracted organizations

Projects should build flexibility for in-person and virtual convenings, due to COVID-19 Projects should build telehealth infrastructure to deliver treatment and recovery services

Projects should build services based on limited Menu Options

Data will be collected by UCLA and due on a quarterly basis through online portal

Projects providing direct treatment and recovery services will require GPRA interviews

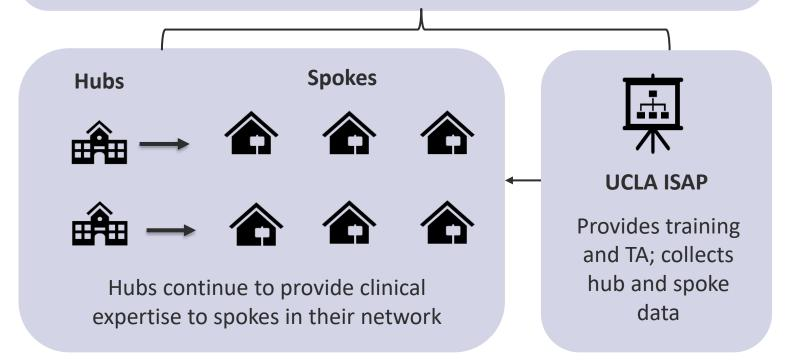


#### **Hub & Spoke Administrative Entity**



#### **Administrative Entity**

Responsible for overseeing grant management, subcontracting with hubs and spokes, payment to hubs and spokes, and ensuring data submission to UCLA





# **Questions & Discussion**

